DIGITAL CITIZENSHIP MOVEMENT IN SCHOOL

Student Lessons



11,2

CONCEPT: EXERCISE NAME: "Conscious use of technology" Good and bad in technology

AIM:

TO EVALUATE IF YOUR STUDENTS ARE CONSCIOUS ABOUT THE RISKS FOR THEIR HEALTH.

METHODOLOGY

- Introduce the topic through a debate with some pictures;
- <u>https://docs.google.com/presentation/d/1m5fKRv8etXiEfGvC1hH0_1n7</u> <u>dokrUMVoqfXNB3SMt20/edit?usp=sharing</u>
- Draw your body and write the consequences of an improper use of technology (the students will receive a photocopy or the drawing and they can work in pairs)
- Find out what actions and activities you can write on each side of the scales (use the material on page five)

REFLECTION QUESTIONS (CHILDREN OR FACILITATOR)

How do you feel when you spend too much time in front of a screen? Why do you spend so much time in front of it? <u>https://wordwall.net/resource/66267561</u> (this game is used to make the students think about their personal experience)

DIGITAL CITIZENSHIP MOVEMENT IN SCHOOL Student Lessons

CONCEPT: EXERCISE NAME: "Cyberbulling" My online action programme

AIM:

To create a personal plan about how to solve some online problems

METHODOLOGY

- Introduce the topic through a debate with some key words and brainstorming;
- https://docs.google.com/presentation/d/1dlsToRteL4Sl7aBkHuAaxiiO9BZvWo selUIcyJyLf5Q/edit?usp=sharing(this is the presentation to use);
- Create a personal plan and a class plan showing some instruction to follow. (use the materials on pag. 6 and 7),
- write a review of an App you use and give suggestions about safety and positive functions.

REFLECTION QUESTIONS (CHILDREN OR FACILITATOR)

WHO SHOULD YOU TRUST? WHO CAN YOU SHARE SOME PERSONAL DATA WİTH? WHO CAN YOU ASK FOR HELP İF YOU HAVE PROBLEMS ONLİNE?

DIGITAL CITIZENSHIP MOVEMENT IN SCHOOL

Student Lessons



11.

CONCEPT:

EXERCISE NAME:

MY IDEAL SOCIAL NETWORK

"SAFE INTERNET USE"

AIM:

TO IDENTIFY THE MAIN CHARACTERISTICS OF A SOCIAL

NETWORK, SAFE FOR CHILDREN.

METHODOLOGY

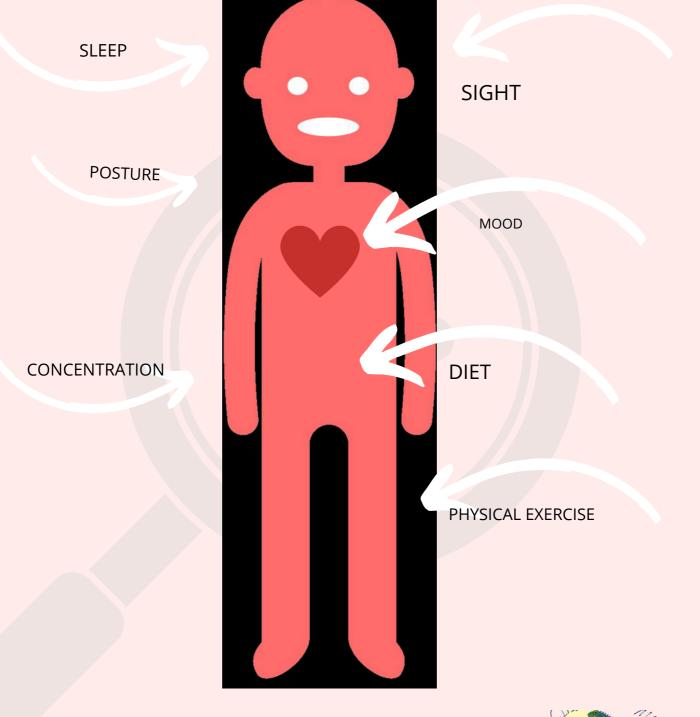
 INTRODUCE THE TOPIC THROUGH A DEBATE WITH SOME EXAMPLE OF APPS OR SOCIAL NETWORKS THEY USE; LET'S TALK ABOUT IT. WE CAN CREATE A SLIDE WITH THE STUDENTS' SUGGESTIONS.

FIND ALL THE ELEMENTS THAT A SAFE SOCIAL NETWORK REQUIRES, THROUGH QUESTIONS AND GROUP WORK.

REFLECTION QUESTIONS (CHILDREN OR FACILITATOR)

DO YOU LIKE SOCIAL NETWORKS? ARE THEY USEFUL? THİNK ABOUT WHAT YOU DO ON THE INTERNET: IS İT RİGHT OR WRONG? WHAT ARE THE MAIN CHARACTERISTICS OF A GOOD SOCIAL NETWORK?

We'll show the students some pictures and we'll discuss about some problems related to an extreme use of technology (staying in front of the screen for hours, watching a lot of videos, also before sleeping, forcing our eyes)

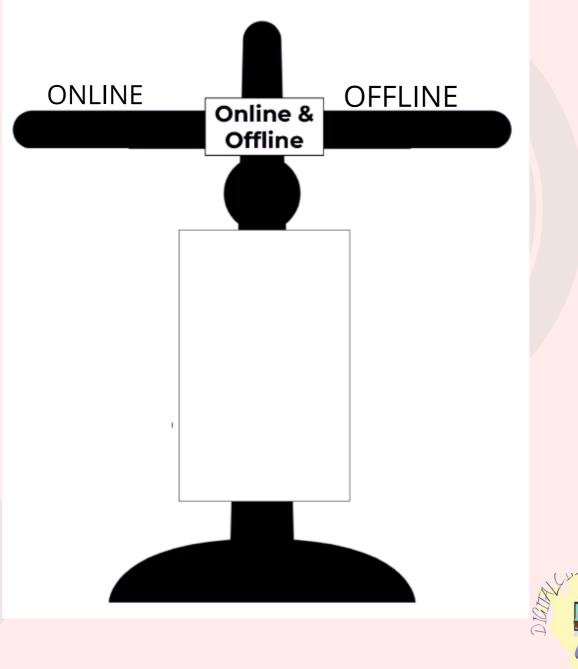


THEY'LL PLAY A DIGITAL GAME WITH CARDS AND TRY TO ANSWER SOME QUESTIONS. THEY'LL THINK ABOUT THE CONSEQUENCES OF AN INADEQUATE USE OF DEVICES. THEY'LL WRITE THEIR OPINIONS ON A PAPER WHICH SHOWS AN IMAGE OF A PERSON AND THE AREAS THAT ARE INVOLVED IN THE PROBLEM. THEN A BIG CARDBOARD WITH THE SAME IMAGE WILL BE CREATED. THEY WILL WRITE ALL THEIR ANSWERS ON IT



Healthy balance

They will make a list of activities they do online or offline and share opinions about the healthy balance of their daily routine.





THE STUDENTS WILL CREATE A PLAN ABOUT WHAT THEY CAN DO IF THEY SEE OR READ ANYTHING THAT THEY CONSIDER NOT ADEQUATE OR WORRYING. THEY WILL WORK TOGETHER AND PRODUCE A CARDBOARD (LIKE THE ONE WE SEE HERE) AFTER DISCUSSING ABOUT THE TOPIC. Questo piano d'azione riguarda ... This action plan is by..... Who can help me? Chi può aiutarmi? 6

THE STUDENTS WILL ALSO CREATE SMALL CARDS WITH THE SAME INSTRUCTIONS THEY CAN KEEP AT SCHOOL OR AT HOME AND FOLLOW THEM WHEN NEEDED. THEY CAN ALSO GIVE THE SMALL CARDS TO OTHER STUDENTS OF THE SCHOOL.

My online action plan	and the second particular and the second second second second second second second second second second second
Il mio piano d'azione online Nome:	
Il mio piano d'azione online Nome:	
Il mio piano d'azione online Nome:	



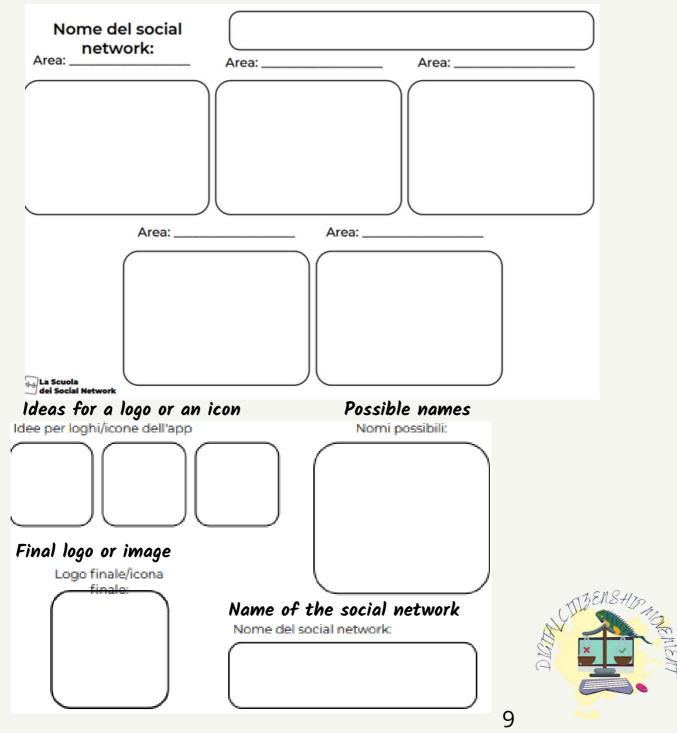
The students have to invent a social network, but they need to consider these areas and think about the importance of these parameters before they realize it.

CHARACTERISTICS	USERS	DATA	SAFETY
What can users do? Think of your interests and hobbies	Who is it for? Can other people use it or just children?	What type of personal data do you collect? Are children under the age of 13 authorized?	How can you protect data? Do they need a password?
Accessibility	Contacts	CONTENTS	Behaviour
Is it good for users with disabilities or special needs?	Do they need an invitation for the registration? Private or public messages? Proof of identity?	on How will you block negative contents? Who can disseminate?	What is good or bad online? Who is responsible? What can the consequences be?
Age	WARNING	WELLNESS	FUN
What type of contents? How are they created or shared?		How will you help the users stay happy and healthy on your platform?	How will you convince the children to subscribe and use your social network?



NOW IT'S UP TO YOU! REALIZE YOUR IDEAL SOCIAL NETWORK: THINK OF A POSSIBLE NAME AND ANALYZE THE AREAS OF INTEREST. THEN INVENT A LOGO OR AN ICON.

Name of the social network



	Pay a monthly subscription for a popular streaming music service	Copy popular music songs from your friend's device	Download a free online game offered by a company	USE AN İMAGE FOUND ONLINE, FOR YOUR WORK, WITHOUT THE AUTHOR'S PERMISSION
	USE A NON - OFFICIAL WEBSITE TO WATCH A SPORT EVENT FREELY	Download an audio book as a part of a free trial period	Watch episodes of your favourite cartoon that someone uploaded on a video sharing service	Install an app that is in your "Family library" on an app store
	Use a software to download music from video online	Pay a monthly subscription to download new games for your devices	You can stream videogames you don't own and play	Download a movie uploaded at the cinema by someone on their mobile

The students also have to decide what things they can do and what things are not allowed

	↓ Valbene It's ok
I wouldn't do it	l would do it
Non lo farei	Lo farei
•	
	This is not good
del Social Network	Non va bene

